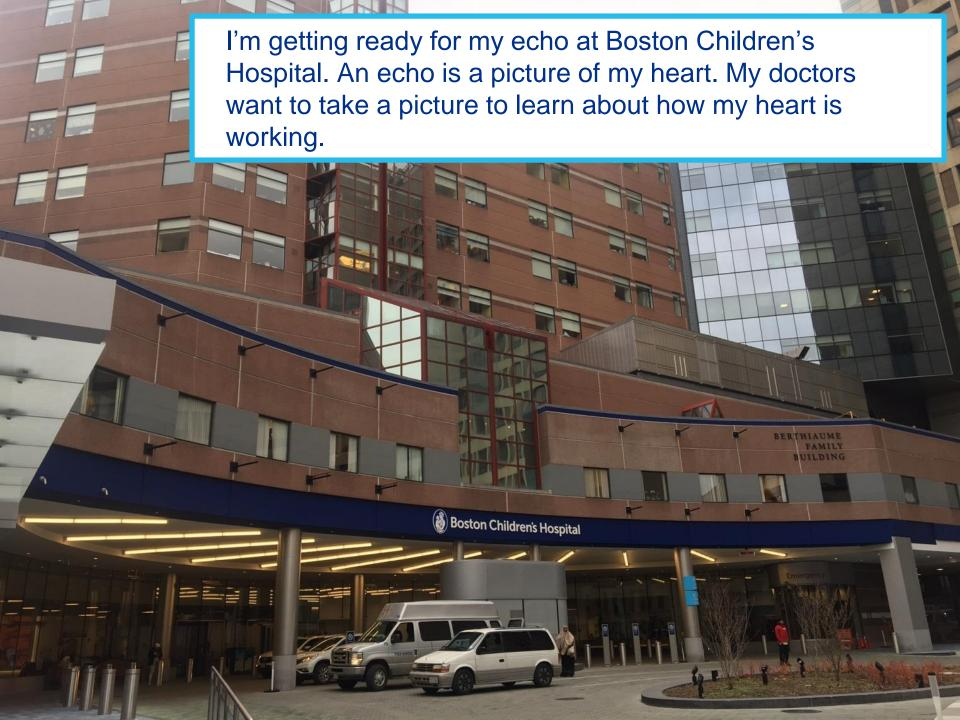
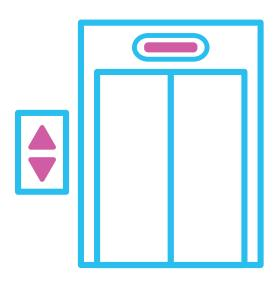
## **Echo- Cardiac Clinic**







First, we'll take the elevator to the Cardiology Clinic on the 2nd floor of the Hale building.



Then we'll talk to someone at the front desk.







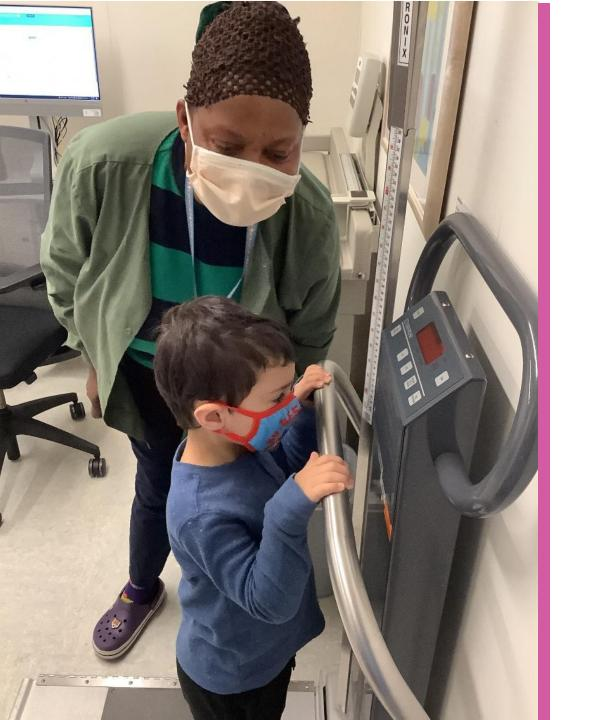
Next, I'll wait for my name to be called. I can sit and play quietly while I wait.



When it's my turn, we'll walk to a new room. I might sit on a chair to see how much I weigh.






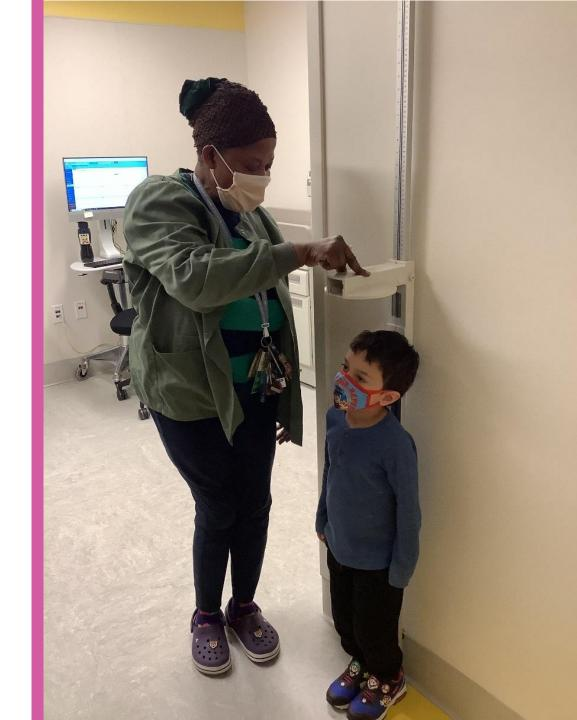


Or I might stand on a scale to see how much I weigh.



Next, I'll stand with my back against the wall to see how tall I am.








A nurse will bring me to a room. I'll take off my shirt and put on a hospital gown. The gown stays open in the front.



Now it's time for my echo. I'll meet my echo technologist. This is the person who will take pictures of my heart.







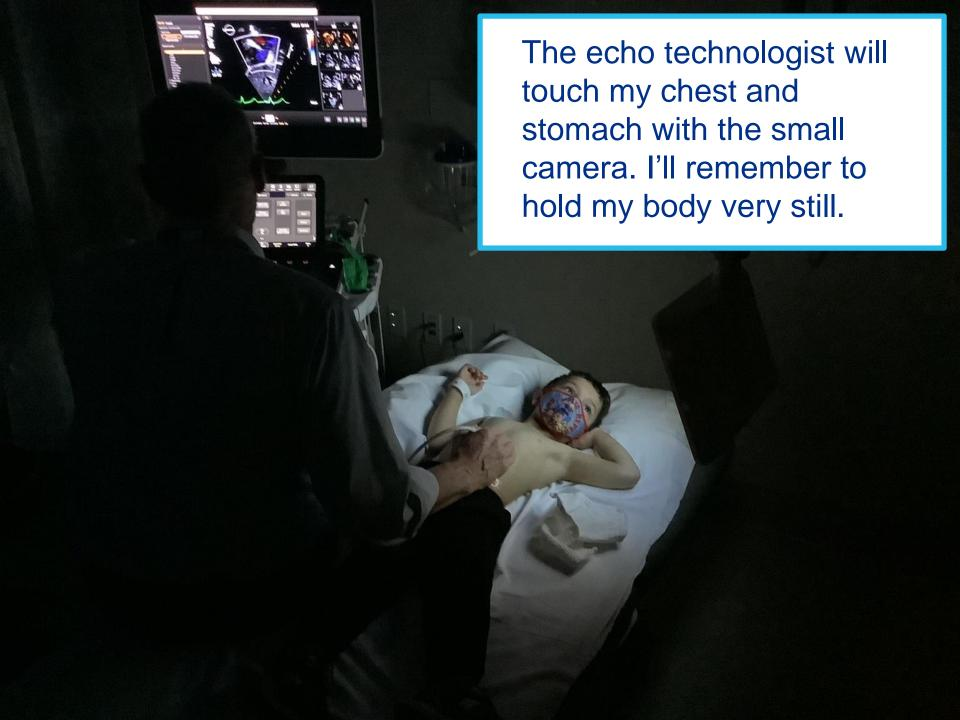
The echo technologist will put 3 small stickers called leads on my chest. The leads might feel cool on my chest.

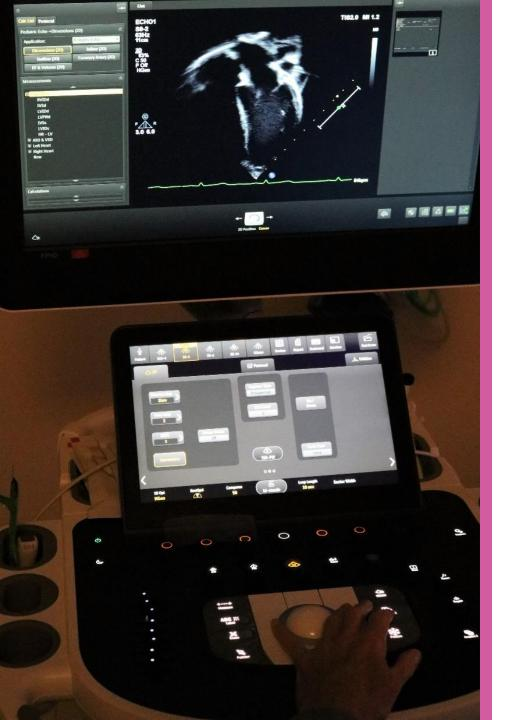


The echo technologist will put gel on the end of a small camera. The gel helps the camera glide over my chest and stomach. The gel might feel warm.









I can choose to watch a movie during my echo or I can watch the computer screen to see my heart.



An echo can take up to 1 hour. When the doctor has all the pictures they need, the echo will be finished.

My technologist will tell me when the echo is over.







When I'm all done with my echo, I can put my shirt back on.

Everyone will be so proud of me for doing a great job!



## **Developed by:**

Autism Spectrum Center & Child Life Services